
# AMERICAN FYRE DESIGNS



# RHS PETERSON co.

CRAFTED WITH PRIDE



# AMERICAN FYRE DESIGNS outdoor Products Collection

Homeowners all over the country have come to realize the allure of fire in their backyards. Fire brings warmth, glow and serenity, encouraging us to relax and unwind. An American Fyre Designs<sup>™</sup> exterior fire feature will anchor your outdoor living space and turn your patio into an outdoor sanctuary inviting conversation that flows well into the night – even when there is chill in the air.

From Fireplaces perfect for cuddling up under the stars, to Firetables ideal for entertaining, each product is expertly crafted from innovative glass fiber reinforced concrete (GFRC). GFRC derives its strength from portions of alkali-resistant glass fiber and acrylic polymer blended into durable concrete to withstand the outdoor elements. Modularly constructed for easy assembly, American Fyre Designs<sup>™</sup> products are an elegant addition to any outdoor area.

American Fyre Designs<sup>™</sup> products are available in a variety of styles, colors and textures to complement any décor. Warm your outdoor living area with American Fyre Designs<sup>™</sup>.

# Fireplaces

# **Recessed Option**

Fireplaces may be ordered with recessed hearth and/or body to accommodate field cladding in tile, stone, or other veneer. These recessed vertical surfaces are unfinished.



Reduced Cordova Fireplace with slate tile veneer



Mariposa Fireplace with stacked stone veneer

Pictured above: Grand Mariposa Fireplace (868-05-N-CB-xxC) in Café Blanco Finish with Charred Oak log set (CHDG45-24).

# **Fireplaces**

Create enticing outdoor ambiance with an American Fyre Designs<sup>™</sup> Outdoor Fireplace. Expertly handcrafted from innovative glass fiber reinforced concrete (GFRC), a variety of styles, finishes, and options are available to select the right fireplace for you.

The Grand Series Fireplaces incorporate wall extension panels to create a more impressive design while keeping the same style and look of the fireplace. Wall extension panels expand upon the body of the Fireplace to create many new decorating opportunities while also providing a beautiful separation to the world behind the fireplace.

Most fireplaces are available in <u>vent-free</u> versions which permit you to locate your fireplace in a lanai or other covered outdoor area.

# Feature Highlights

- Modularly constructed as easy-toassemble components
- Exterior may be recessed to accommodate field cladding in tile, stone, or other veneer
- Most fireplaces available as Vented or Vent-Free
- All Vent-Free fireplaces are blocked at the top and throat of the firebox
- Most Fireplaces include herringbone firebox liners (excluding Brooklyn and Manhattan models)



# Grand Cordova Fireplace

Model shown: 882-35-N-WA-xxC\* // Finish: WA, White Aspen

- Dimensions: 110" w x 41" d x 95" h
- Includes Rectangle Extended Bullnose Hearth



### Grand Mariposa Fireplace Model shown: 868-05-N-CB-xxC\* // Finish: CB, Café Blanco

Addel shown: 868-05-N-CB-XXC " // Finish: CB, Cafe Blance

• Dimensions: 113" w x 36" d x 67" h

•	Includes Extended	Bullnose Hearth
	MODEL #	DESCRIPTION
	868-05-x-xx-xxC	Vented Fireplace
	168-05-x-xx-xxC	Vent-Free Fireplace

Fireplace venting options 🕕 = Vented 🕕 = Vent Free

\*Vented models shown. See local dealer for information on Vent-Free Fireplaces.

See pages 26 - 29 for available media, page 33 for accessories and page 35 for finish options.



# Grand Phoenix Fireplace

Model shown: 818-05-N-CB-xxC\* // Finish: CB, Café Blanco

- Dimensions: 113" w x 36" d x 87" h
- Includes Extended Bullnose Hearth

MODEL #	DESCRIPTION
818-05-x-xx-xxC	Vented Fireplace
118-05-х-хх-ххС	Vent-Free Fireplace



# **Grand Petite Cordova Fireplace**

Model shown: 865-10-N-SM-xxC\* // Finish: SM, Smoke

- Dimensions: 127" w x 36" d x 84" h
- Includes Extended Bullnose Hearth

MODEL #	DESCRIPTION
865-10-x-xx-xxC	Vented Fireplace
165-10-x-xx-xxC	Vent-Free Fireplace



# **Cordova Fireplace**

Model shown: 022-20-N-CB-xxC\* // Finish: CB, Café Blanco

- Dimensions: 76" w x 41" d x 95" h
- Pictured with 16" Rectangle Bullnose Hearth

MODEL #	DESCRIPTION
022-xx-x-xx-xxC	Vented Fireplace
122-xx-x-xx-xxC	Vent-Free Fireplace



# Reduced Cordova Fireplace Model shown: 023-20-N-CB-xxC\* // Finish: CB, Café Blanco

- Dimensions: 76" w x 41" d x 82" h
- Pictured with 16" Rectangle Bullhose Hearth

	Rectangle Bannose nearth	
MODEL #	DESCRIPTION	
023-xx-x-xx-xxC	Vented Fireplace	
123-xx-x-xx-xxC	Vent-Free Fireplace	



# **Petite Cordova Fireplace**

Model shown: 025-01-N-CB-xxC\* // Finish: CB, Café Blanco

• Dimensions: 65" w x 36" d x 84" h

125-xx-x-xx-xxC

•	Pictured with 16	" Radioused Bullnose Hearth
	MODEL #	DESCRIPTION
	025-xx-x-xx-xxC	Vented Fireplace

Vent-Free Fireplace

# Mariposa Fireplace Model shown: 073-01-N-CB-xxC\* // Finish: CB, Café Blanco

- Dimensions: 65" w x 36" d x 67" h
- Pictured with 16" Radioused Bullnose Hearth

MODEL #	DESCRIPTION
073-хх-х-хх-ххС	Vented Fireplace
173-хх-х-хх-ххС	Vent-Free Fireplace



Phoenix Fireplace Model shown: 017-01-N-SM-xxC\* // Finish: SM, Smoke

• Dimensions: 65" w x 36" d x 87" h

• Pictured with 16" Radioused Bullnose Hearth

SCRIPTION
nted Fireplace
nt-Free Fireplace
;

\* Vented models shown. See local dealer for information on Vent-Free Fireplaces.

See pages 26 - 29 for available media, page 33 for accessories and page 35 for finish options.



# Manhattan Fireplace Model shown: 082-SB-N-CB-M3xC // Finish: Café, Blanco // Shelf finish: SB, Smooth Black

- Dimensions: 59" w x 32"d x 42" h
- Includes Mirror Stainless Steel Liner

MODEL #	DESCRIPTION	NG (Btu)	LP (Btu)
082-xx-N-xx-M3xC	Vented Fireplace	40,000	40,000
Propana model is aquippa	d with an access door to	house a 5 gal	IP tank incide

Propane model is equipped with an access door to house a 5 gal. LP tank inside the unit (not included).

Fireplace venting options **(1)** = Vented **(1)** = Vent Free



# Brooklyn Fireplace Model shown: 050-CG-N-FO-xxC\* // Mantel finish: FO, French Barrel Oak

- Overall Dimensions: 68" w x 38" d x 681/2" h
- Mantel Dimensions: 68" w x 7" d x 7" h
- "Board-Form" texture on face and hearth sections.
- Smooth black interior firebox liners
- Body available in Concrete Grey (CG) finish only

MODEL #	DESCRIPTION	MANTEL COLOR
050-CG-N-FO-xxC	Vented Fireplace	French Barrel Oak
150-CG-N-FO-xxC	Vent-Free Fireplace	French Barrel Oak
050-CG-N-SP-xxC	Vented Fireplace	Silver Pine
150-CG-N-SP-xxC	Vent-Free Fireplace	Silver Pine



### Contractor's Model w/ Moulding Model shown: 045-11-A-WC-RBC\* // Finish: WC, White Concrete

- Dimensions: 67" w x 37" d x 91" h
- Add your own stone veneer for a custom look
- Available in White Concrete (WC) Only

MODEL #	DESCRIPTION
045-11-A-WC-RBC	Vented Fireplace
145-11-A-WC-RBC	Vent-Free Fireplace



# Brooklyn Smooth Fireplace Model shown: 060-CG-N-SP-xxC\* // Mantel finish: SP, Silver Pine

- Overall Dimensions: 68" w x 38" d x 681/2" h
- Mantel Dimensions: 68" w x 7" d x 7" h
- Add your own stone veneer for a custom look
- Smooth black interior firebox liners
- Body available in Concrete Grey (CG) finish only

MODEL #	DESCRIPTION	MANTEL COLOR
060-CG-N-FO-xxC	Vented Fireplace	French Barrel Oak
160-CG-N-FO-xxC	Vent-Free Fireplace	French Barrel Oak
060-CG-N-SP-xxC	Vented Fireplace	Silver Pine
160-CG-N-SP-xxC	Vent-Free Fireplace	Silver Pine





# **Contractor's Model Fireplace**

Model shown: 040-11-A-WC-RBC\* // Finish: WC, White Concrete

- Dimensions: 67" w x 37" d x 96" h
- Add your own stone veneer for a custom look
- Available in White Concrete (WC) only

MODEL #	DESCRIPTION	
040-11-A-WC-RBC	Vented Fireplace	
140-11-A-WC-RBC	Vent-Free Fireplace	



The Contractor's Model comes with an unfinished surface to customize the exterior in your choice of surface veneer.

Contractor's Model Fireplace with stone veneer

Fireplace venting options 🕧 = Vented 👘 = Vent Free

# Firetables

# **Firetables**

Our Firetables create the perfect ambiance for enjoying an outdoor meal or cocktail while also keeping you warm from the evening chill.


Fuel options include Natural Gas or self-contained Propane tank (most include a removable door to house a 5 gallon Propane tank inside).

# Manual Flame Sensing Control System

Match-lit, thermocouple equipped control with flame sensing recognition and manual flame height adjustment; if the thermocouple does not sense the presence of flame the gas will shut off regardless of valve position.

# Glass Wind Guards

Available for most Firetables (see pg. 34)



# **Feature Highlights**

- Handcrafted from innovative Glass Fiber Reinforced Concrete (GFRC)
- Stainless steel burners
- Optional 110V FyreStarter Bluetooth Control (Available on Contempo, Versailles, Cosmopolitan, & Milan firetables only)
- Manual Flame Sensing Control Valve
- Access door with Tank Retention Frame to accommodate a 5 gal. LP tank inside the unit (Excluding Contempo, Versailles, Calais, & Milan Firetables)
- Adjustable flame height for comfortable dining
- Available for Natural Gas or Propane



# **Cosmopolitan Round Firetable**

Model shown: 645-DB-11-M2xC // Finish: DB, Dark Basalt

- Dimensions: 48" diameter x 24" h
- 12" star stainless steel burner
- Accepts a 5 gal. LP tank inside the unit (not included)

MODEL #	CONTROL VALVE	NG (Btu)	LP (Btu)
645-xx-11-M2xC	Manual Flame Sensing	60,000	60,000
645-xx-11-H2xC	FyreStarter Bluetooth <sup>+</sup>	65,000	65,000



# **FyreStarter Bluetooth Control**

This convenient new ON/OFF-High/Low electronic system allows you to use your smart phone to control your American Fyre Designs fire feature. Just download the app and you're ready to go. Or manually control at the appliance. (Available on Contempo, Versailles, Cosmopolitan, & Milan firetables)



# Tank Retention Frame

(Featured on products with Tank Access Door)

Propane units that accept an LP tank include a steel retention frame to secure the tank in place and prevent rust by keeping the tank 2" above the ground. Leveling legs facilitate fine adjustment on uneven surfaces.



### Cosmopolitan Square Firetable Model shown: 640-SM-11-M2xC // Finish: SM, Smoke

- Dimensions: 36" w x 36" d x 24" h
- 12" star stainless steel burner

• Accepts a 5 gal. LP tank inside the unit (not included)			
MODEL #	CONTROL VALVE	NG (Btu)	LP (Btu)
640-xx-11-M2xC	Manual Flame Sensing	60,000	60,000
640-xx-11-H2xC	FyreStarter Bluetooth <sup>+</sup>	65,000	65,000



# **Cosmopolitan Rectangle Firetable**

Model shown: 635-DB-11-M4xC // Finish: DB, Dark Basalt

- Dimensions: 54" w x 36" d x 24" h
- 24″ linear stainless steel burner

<ul> <li>Accepts a 5 gal. LP tank inside the unit (not included)</li> </ul>			
MODEL #	CONTROL VALVE	NG (Btu)	LP (Btu)
635-xx-11-M4xC	Manual Flame Sensing	60,000	60,000
635-xx-11-H4xC	FyreStarter Bluetooth <sup>+</sup>	65,000	65,000

<sup>†</sup>Fire Bowls with FyreStarter Bluetooth Control require 120V AC power.

See pages 26 - 29 for available media, pages 30, 31, & 34 for accessories and page 35 for finish options.



# Cosmopolitan Square Din. Firetable Model shown: 642-SM-11-M6xC // Finish: SM, Smoke

- Dimensions: 60" w x 60" d x 29" h
- 16" star stainless steel burner • Accepts a 5 gal LP tank inside the unit (not included)

- Accepts a 5 ga	I. LI TAITK ITISIGE LITE		nciudeuj
MODEL #	CONTROL VALVE	NG (Btu)	LP (Btu)
642-xx-11-M6xC	Manual Flame Sensing	65,000	65,000
642-xx-11-H6xC	FyreStarter Bluetooth <sup>+</sup>	75,000	75,000

# Amphora Firetable Model shown: 610-SM-11-M2xC // Finish: SM, Smoke

- Dimensions: 48" diameter x 24" h
- 12" star stainless steel burner
- Accepts a 5 gal. LP tank inside the unit (not included)

MODEL #	CONTROL VALVE	NG (Btu)	LP (Btu)
610-xx-11-M2xC	Manual Flame Sensing	60,000	60,000



# **Inverted Firetable**

Model shown: 629-BA-11-M2xC // Finish: BA, Black Lava

- Dimensions: 48" diameter x 24" h
- 12" star stainless steel burner

<ul> <li>Accepts a 5 gal. LP tank inside the unit (r</li> </ul>	not included)
---	---------------

MODEL #	CONTROL VALVE	NG (Btu)	LP (Btu)
629-xx-11-M2	<b>xC</b> Manual Flame Sensing	60,000	60,000



**Voro Firetable** Model shown: 725-BA-11-M2xC // Finish: BA, Black Lava

- Dimensions: 36" w x 36" d x 24" h
- 12" star stainless steel burner
- Accepts a 5 gal. LP tank inside the unit (not included)

MODEL #	CONTROL VALVE	<b>NG</b> (Btu)	LP (Btu)
725-xx-11-M2xC	Manual Flame Sensing	60,000	60,000



Voro Cube Model shown: 726-BA-11-M2xC // Finish: BA, Black Lava

• Dimensions: 251/2" w x 251/2" d x 223/4" h

- 12" star stainless steel burner
- Accepts a 5 gal. LP tank inside the unit (not included)

MODEL #	CONTROL VALVE	NG (Btu)	LP (Btu)
726-xx-11-M2xC	Manual Flame Sensing	60,000	60,000



**Fiesta Firetable** Model shown: 770-CB-11-M2xC // Finish: CB, Café Blanco

- Dimensions: 54" diameter x 25" h
- 12" star stainless steel burner
- Accepts a 5 gal. LP tank inside the unit (not included)
- Fiesta Firetables include nylon cover for LP tank

MODEL #	CONTROL VALVE	NG (Btu)	LP (Btu)
770-xx-11-M2xC	Manual Flame Sensing	60,000	60,000

<sup>†</sup>Fire Bowls with FyreStarter Bluetooth Control require 120V AC power.



# Fiesta Dining Firetable Model shown: 775-SM-11-M2xC // Finish: SM, Smoke

- Dimensions: 54" diameter x 28" h
- 12" star stainless steel burner
- Accepts a 5 gal. LP tank inside the unit (not included)

• Fiesta Firetables include nylon cover for LP tank

MODEL #	CONTROL VALVE	NG (Btu)	LP (Btu)
775-xx-11-M2xC	Manual Flame Sensing	60,000	60,000



# Contempo LP Select Firetable Model shown: 785-CB-11-M4PC // Finish: CB, Café Blanco

- Dimensions: 52" w x 36" d x 181/2" h
- 24" linear stainless steel burner
- Convenient tank drawer (Must use horizontal 20# DOT type propane tank)

MODEL #	CONTROL VALVE	NG (Btu)	LP (Btu)
785-xx-11-M4PC	Manual Flame Sensing	60,000	60,000



# Iron Saddle Firetable\*

Model shown: 580-BA-11-M7xC // Finish: BA, Black Lava

• Dimensions: 60" w x 36" d x 17" h

• 36" linear stainless steel burner

MODEL #	CONTROL VALVE	NG (Btu)	LP (Btu)
580-xx-11-M7xC	Manual Flame Sensing	65,000	65,000
580-xx-11-H7xC	FyreStarter Bluetooth <sup>+</sup>	75,000	75,000



# **Contempo Round Firetable\***

Model shown: 782-DB-11-M2xC // Finish: DB, Dark Basalt

• Dimensions: 47" diameter x 151/2" h

MODEL #	CONTROL VALVE	NG (Btu)	LP (Btu)
782-xx-11-M2xC	Manual Flame Sensing	60,000	60,000
782-xx-11-H2xC	FyreStarter Bluetooth <sup>†</sup>	65,000	65,000



**Contempo Square Firetable\*** Model shown: 784-SM-11-M2xC // Finish: SM, Smoke

• Dimensions: 44" w x 44" d x 151/2" h

• 12" star stainless steel burner

12 Star Starrie	55 Steer Burner		
MODEL #	CONTROL VALVE	NG (Btu)	LP (Btu)
784-xx-11-M2xC	Manual Flame Sensing	60,000	60,000
784-xx-11-H2xC	FyreStarter Bluetooth <sup>+</sup>	65,000	65,000



# **Contempo Rectangle Firetable\***

Model shown: **783-WA-11-M4xC** // Finish: WA, White Aspen

•	Dimensions: 52" w x 36" d x 151/2" h	۱
•	24" linear stainless steel burner	

MODEL #	CONTROL VALVE	NG (Btu)	LP (Btu)
783-xx-11-M4xC	Manual Flame Sensing	60,000	60,000
783-xx-11-H4xC	FyreStarter Bluetooth <sup>+</sup>	65,000	65,000

<sup>†</sup>Fire Bowls with FyreStarter Bluetooth Control require 120V AC power.

\*Cannot accommodate a Propane tank inside the unit, see page 34 for matching tank housing options.

See pages 26 - 29 for available media, pages 30, 31, & 34 for accessories and page 35 for finish options.



# Milan Tall Linear Firetable\*

Model shown: 215-SM-11-M8xC // Finish: SM, Smoke

- Dimensions: 72" w x 16" d x 32" h
- 48" linear stainless steel burner

MODEL #	CONTROL VALVE	NG (Btu)	LP (Btu)
215-xx-11-M8xC	Manual Flame Sensing	65,000	65,000
215-xx-11-H8xC	FyreStarter Bluetooth <sup>†</sup>	100,000	100,000



# Milan Low Linear Firetable\*

Model shown: 216-CB-11-M8xC // Finish: CB, Café Blanco

- Dimensions: 72" w x 16" d x 16" h
- 48" linear stainless steel burner

MODEL #	CONTROL VALVE	NG (Btu)	LP (Btu)
216-xx-11-M8xC	Manual Flame Sensing	65,000	65,000
216-xx-11-H8xC	FyreStarter Bluetooth <sup>†</sup>	100,000	100,000



# **Calais Oval Firetable\***

Model shown: 759-WA-11-M4xC // Finish: WA, White Aspen

• Dimensions: 60" w x 36" d x 18" h

• 24" linear stainless steel burner

MODEL #	CONTROL VALVE	NG (Btu)	LP (Btu)
759-xx-11-M4xC	Manual Flame Sensing	60,000	60,000



Versailles Firetable\* Model shown: 744-SM-11-M6xC // Finish: SM, Smoke

•	16″	star	stainless	steel	burner
---	-----	------	-----------	-------	--------

MODEL #	CONTROL VALVE	NG (Btu)	LP (Btu)
744-xx-11-M6xC	Manual Flame Sensing	65,000	65,000
744-xx-11-H6xC	FyreStarter Bluetooth <sup>+</sup>	100,000	100,000



Lotus Firetable\* Model shown: 653-CB-11-M2xC // Finish: CB, Café Blanco

• Dimensions: 48" diameter x 20" h

12″ star stainless steel burner	12″	star	stain	ess	steel	burner	
---------------------------------	-----	------	-------	-----	-------	--------	--

MODEL #	CONTROL VALVE	NG (Btu)	LP (Btu)
653-xx-11-M2xC	Manual Flame Sensing	60,000	60,000

<sup>†</sup>Fire Bowls with FyreStarter Bluetooth Control require 120V AC power.







# **Reclaimed Wood Cosmo Round**

Model shown: 645-BA-SP-M2xC // Table top: SP, Silver Pine

- Dimensions: 48" diameter x 24" h
- 12" star stainless steel burner

• Accepts a 5 gal. LP tank inside the unit (not included	•	Accepts a	5 gal. LF	<sup>o</sup> tank inside	the unit	(not included)
--	---	-----------	-----------	--------------------------	----------	----------------

MODEL #	CONTROL VALVE	NG (Btu)	LP (Btu)
645-BA-xx-M2xC	Manual Flame Sensing	60,000	60,000
645-BA-xx-H2xC	FyreStarter Bluetooth <sup>+</sup>	65,000	65,000
			D'

Replace "xx" with table top code: FO, French Barrel Oak // SP, Silver Pine.

#8510-BA-FO (see pg. 34)



Reclaimed Wood Contempo Round\* Model shown: 782-BA-FO-M2xC // Table top: FO, French Barrel Oak

- Dimensions: 47" diameter x 15½" h
- 12" star stainless steel burner MODEL # CONTROL VALVE NG (Btu) LP (Btu)

782-BA-xx-M2xC	Manual Flame Sensing	60,000	60,000
782-BA-xx-H2xC	65,000	65,000	

Replace "xx" with table top code: **FO**, French Barrel Oak // **SP**, Silver Pine.



# **Reclaimed Wood Cosmo Square**

Model shown: 640-BA-SP-M2xC // Table top: SP, Silver Pine

- Dimensions: 36" w x 36" d x 24" h
- 12" star stainless steel burner
- Accepts a 5 gal. LP tank inside the unit (not included)

MODEL #	CONTROL VALVE	NG (Btu)	LP (Btu)	
640-BA-xx-M2xC	Manual Flame Sensing	60,000	60,000	
640-ВА-жж-Н2хС	FyreStarter Bluetooth <sup>+</sup>	65,000	65,000	

Replace "xx" with table top code: FO, French Barrel Oak // SP, Silver Pine.



# **Reclaimed Wood Cosmo Rectangle**

Model shown: 635-BA-FO-M4xC // Table top: FO, French Barrel Oak

- Dimensions: 54" w x 36" d x 24" h
- 24" linear stainless steel burner
- Accepts a 5 gal. LP tank inside the unit (not included)

MODEL #	CONTROL VALVE	NG (Btu)	LP (Btu)	
635-BA-xx-M4xC	Manual Flame Sensing	60,000	60,000	
635-BA-xx-H4xC	FyreStarter Bluetooth <sup>+</sup>	65,000	65,000	
Replace "ww" with table top code: FO French Barrel Oak // SP Silver Pine				

with table top code: FO. French Barrel Oak // SP. S



# **Reclaimed Wood Cosmo Sq. Dining**

Model shown: 642-BA-FO-M6xC // Table top: FO, French Barrel Oak

- Dimensions: 60" w x 60" d x 29" h
- 16" star stainless steel burner
- Accepts a 5 gal. LP tank inside the unit (not included)

MODEL #	CONTROL VALVE	NG (Btu)	LP (Btu)
642-ВА-хх-М6хС	Manual Flame Sensing	65,000	65,000
642-BA-xx-H6xC	FyreStarter Bluetooth <sup>+</sup>	75,000	75,000
			D:

Replace "xx" with table top code: FO, French Barrel Oak // SP, Silver Pine.



### **Reclaimed Wood Contempo Square\*** Model shown: **784-BA-FO-M2xC** // Table top: FO, French Barrel Oak

• Dimensions: 44" w x 44" d x 151/2" h

<ul> <li>12" star stainless s</li> </ul>	steel burner
--	--------------

MODEL #	CONTROL VALVE	NG (Btu)	LP (Btu)
784-BA-xx-M2xC	Manual Flame Sensing	60,000	60,000
784-BA-xx-H2xC	FyreStarter Bluetooth <sup>+</sup>	65,000	65,000

Replace "xx" with table top code: FO, French Barrel Oak // SP, Silver Pine.



### **Reclaimed Wood Contempo Rectangle\*** Model shown: 783-BA-SP-M4xC // Table top: SP, Silver Pine

• Dimensions: 52" w x 36" d x 151/2" h • 24" linear stainless steel burner

MODEL # CONTROL VALVE NG (Btu) LP (Btu) 783-BA-xx-M4xC Manual Flame Sensing 60,000 60,000 **783-BA-xx-H4xC** FyreStarter Bluetooth<sup>†</sup> 65,000 65,000

Replace "xx" with table top code: FO, French Barrel Oak // SP, Silver Pine.



**Reclaimed Wood Contempo LP Select** Model shown: **785-BA-SP-M4PC** // Table top: SP, Silver Pine

- Dimensions: 52" w x 36" d x 181/2" h
- 24" linear stainless steel burner
- Convenient tank drawer (Must use horizontal 20# DOT type propane tank)

MODEL #		CC	CONTROL VALVE				NG (Btu)		LP (Btu)	tu)				
785-	ВА-хэ	-M4	PC	Ma	nua	l Flai	ne	Sensing		6	0,000	0	60,0	00
							-	1.0	1.0					

Replace "**xx**" with table top code: **FO**, French Barrel Oak // **SP**, Silver Pine.

<sup>†</sup>Fire Bowls with FyreStarter Bluetooth Control require 120V AC power.

\*Cannot accommodate a Propane tank inside the unit, see page 34 for matching tank housing options.

See pages 26 - 29 for available media and pages 30, 31, & 34 for accessories.

# Fire Bowls

Fire Bowl (732-CB-11-M6xC) in Café Blanco Finish re Fyre Glass (2-GL-40-QR).

nericanfyredesigns.com

Pictured above: 48" Marsei with Lava Coals (LFC-10). 80-M6xC) in Black Lava Finish le Fire Bowl (751-BA-a

# **Fire Bowls**

American Fyre Designs<sup>™</sup> Fire Bowls are the hottest trend right now because of their simple, contemporary design and versatility of uses. With a variety of different styles and sizes, these Fire Bowls are easily incorporated into any style or size of outdoor space.

Handcrafted from glass fiber reinforced concrete (GFRC), the Fire Bowls come in a variety of different colors and textures. Choose Natural Gas or Propane.


# Feature Highlights

- Contemporary design
- Handcrafted from innovative Glass Fiber Reinforced Concrete (GFRC)
- Stainless steel burners
- Manual Flame Sensing Control System
- Optional 110V FyreStarter Bluetooth Control (Available on most fire bowls)
- Available for Natural Gas or Propane



# **FyreStarter Bluetooth Control**

This convenient new ON/OFF-High/Low electronic system allows you to use your smart phone to control your American Fyre Designs fire feature. Just download the app and you're ready to go. Or manually control at the appliance. (Available on most fire bowl models)



## 36" Fire Bowl\* Model shown: 732-CB-11-M6xC // Finish: CB, Café Blanco

•	Dimensions:	36" diameter x 16" h
•	16" star stain	less steel burner

MODEL #	CONTROL VALVE	NG (Btu)	LP (Btu)
732-xx-11-M6xC	Manual Flame Sensing	65,000	65,000
732-xx-11-H6xC	FyreStarter Bluetooth <sup>+</sup>	100,000	100,000

# 48" Fire Bowl

### Model shown: 731-CB-11-M6xC // Finish: CB, Café Blanco

- Dimensions: 48" diameter x 22" h
- 16" star stainless steel burner
- Access door with Tank Retention Frame to accommodate a 5 gal. Propane tank inside the unit (tank not included)

MODEL #	CONTROL VALVE	NG (Btu)	LP (Btu)
731-xx-11-M6xC	Manual Flame Sensing	65,000	65,000
731-xx-11-H6xC	FyreStarter Bluetooth <sup>+</sup>	100,000	100,000



# 32" Fire Bowl\* Model shown: 733-DB-11-M6xC // Finish: DB, Dark Basalt

- Dimensions: 32" diameter x 16"h
- 16" star stainless steel burner

MODEL #	CONTROL VALVE	NG (Btu)	LP (Btu)
733-xx-11-M6xC	Manual Flame Sensing	65,000	65,000
733-xx-11-H6xC	FyreStarter Bluetooth <sup>+</sup>	100,000	100,000

\*Cannot accommodate a Propane tank inside the unit, see page 34 for matching tank housing options. <sup>†</sup>Fire Bowls with FyreStarter Bluetooth Control require 120V AC power.

See pages 26 - 29 for available media, pages 30, 31, & 34 for accessories and page 35 for finish options.

# **Bordeaux Fire Bowls**

American Fyre Designs<sup>™</sup> Fire Bowls are the hottest trend right now because of their simple, contemporary design and versatility of uses. With a variety of different styles and sizes, these Fire Bowls are easily incorporated into any style or size of outdoor space.

Handcrafted from glass fiber reinforced concrete (GFRC), the Fire Bowls come in a variety of different colors and textures. Choose Natural Gas or Propan

# Feature Highlights

- Contemporary design
- Handcrafted from innovative Glass Fiber Reinforced Concrete (GFRC)
- Stainless steel burners
- Manual Flame Sensing Control System
- Optional 110V FyreStarter Bluetooth Control (Available on most fire bowls)
- Available for Natural Gas or Propane



### Bordeaux Rectangle Fire Bowl\* Model shown: 435-SM-11-M4xC // Finish: SM. Smoke

		SHIOKO			
<ul> <li>Dimensions: 50" w x 30" d x 16¼" h</li> <li>24" linear stainless steel burner</li> </ul>					
MODEL #	CONTROL VALVE	NG (Btu)	LP (Btu)		
435-xx-11-M4xC	Manual Flame Sensing	60,000	60,000		
435-xx-11-H4xC	FyreStarter Bluetooth <sup>+</sup>	65,000	65,000		



# Bordeaux Square Fire Bowl\*

Model shown: 430-CB-11-M6xC // Finish: CB, Café Blanco

• Dimensions: 36"w x 36"d x 151/4"h

•	16″	star	stain	less	steel	burner
---	-----	------	-------	------	-------	--------

MODEL #	CONTROL VALVE	NG (Btu)	LP (Btu)
430-xx-11-M6xC	Manual Flame Sensing	65,000	65,000
430-xx-11-H6xC	FyreStarter Bluetooth <sup>+</sup>	100,000	100,000



### Reclaimed Wood Bordeaux Sq. Fire Bowl\* Model shown: 430-F0-F0-M6xC // Finish: F0, French Barrel Oak

- Dimensions: 36"w x 36"d x 15¼"h
- 16" star stainless steel burner

MODEL #	CONTROL VALVE	NG (Btu)	LP (Btu)		
430-xx-xx-M6xC	Manual Flame Sensing	65,000	65,000		
430-xx-xx-H6xC	FyreStarter Bluetooth <sup>+</sup>	100,000	100,000		
Dealers Handle with finish and as FO Franch Deanel Oak // CD Citize Diag					

Replace "xx" with finish code: FO, French Barrel Oak // SP, Silver Pine.



# **Bordeaux Petite Square Fire Bowl\***

Model shown: 431-DB-11-M6xC // Finish: DB, Dark Basalt

- Dimensions: 30" w x 30" d x 121/4" h
- 16" star stainless steel burner

MODEL #	CONTROL VALVE	NG (Btu)	LP (Btu)
431-xx-11-M6xC	Manual Flame Sensing	65,000	65,000

\*Cannot accommodate a Propane tank inside the unit, see page 34 for matching tank housing options. <sup>†</sup>Fire Bowls with FyreStarter Bluetooth Control require 120V AC power.

See pages 26 - 29 for available media, pages 30, 31, & 34 for accessories and page 35 for finish options.

# **Marseille Fire Bowls**

The Marseille Fire Bowls feature a low profile design and a wide opening to accommodate more and varied fire media. Handcrafted from glass fiber reinforced concrete (GFRC), these contemporary Fire Bowls come in a variety of different colors and textures. Fuel options include Natural Gas or Propane.

Three sizes are also available with a water spout to combine running water with dancing flames (plumbing must be locally supplied).



# Feature Highlights

- Contemporary design
- Handcrafted from innovative Glass Fiber Reinforced Concrete (GFRC)
- 16" stainless steel burner
- Manual Flame Sensing Control System
- Optional 110V FyreStarter Bluetooth Control (Available on most fire bowls)
- Available for Natural Gas or Propane



# 48" Marseille Fire Bowl\*

Model shown: 751-CB-11-M6xC // Finish: CB, Café Blanco

- Dimensions: 48" diameter x 101/2" h
- 16" star stainless steel burner
- Available with water spout

MODEL #	DESCRIPTION	NG (Btu)	LP (Btu)
751-xx-11-M6xC	Manual Flame Sensing	65,000	65,000
751-xx-80-M6xC	M.F.S.C.S. w/ water spout	65,000	65,000
751-xx-11-H6xC	FyreStarter Bluetooth <sup>+</sup>	100,000	100,000



## 32" Marseille Fire Bowl\* Model shown: 753-WA-11-M6xC // Finish: WA, White Aspen

- Dimensions: 32" diameter x 81/2" h
- 16" star stainless steel burner
- Available with water spout

MODEL #	DESCRIPTION	NG (Btu)	LP (Btu)
753-xx-11-M6xC	Manual Flame Sensing	65,000	65,000
753-xx-80-M6xC	M.F.S.C.S. w/ water spout	65,000	65,000



# 40" Marseille Fire Bowl\*

Model shown: 752-LB-11-M6xC // Finish: LB, Light Basalt

- Dimensions: 40" diameter x 11" h
- 16" star stainless steel burner
- Available with water spout

MODEL #	DESCRIPTION	NG (Btu)	LP (Btu)
752-xx-11-M6xC	Manual Flame Sensing	65,000	65,000
752-xx-80-M6xC	M.F.S.C.S. w/ water spout	65,000	65,000
752-xx-11-H6xC	FyreStarter Bluetooth <sup>+</sup>	100,000	100,000



# 24" Marseille Fire Bowl\*

Model shown: 755-BA-11-M2xC // Finish: BA, Black Lava

- Dimensions: 24" diameter x 61/2" h
- 12" star stainless steel burner

MODEL #	DESCRIPTION	NG (Btu)	LP (Btu)
755-xx-11-M2xC	Manual Flame Sensing	60,000	60,000

\* Cannot accommodate a Propane tank inside the unit, see page 34 for matching tank housing options. <sup>†</sup>Fire Bowls with FyreStarter Bluetooth Control require 120V AC power.

# Lanterns & Fire Urn

Pictured above: Magnolia Lantern (716-BA-11-M1xC) in Black Lava finish.

# Lanterns & Fire Urns

The versatility of American Fyre Designs' Lanterns and Fire Urns is unmatched. From traditional to contemporary, these unique fire features offer a wide array of design options to any outdoor setting. Several of these can be displayed down a path or placed near a fireplace or other outdoor feature to add sophisticated elegance to your outdoor area.

Made from glass fiber reinforced concrete (GFRC), these fire features come in a variety of different finishes. Fuel options include Natural Gas or self-contained Propane tank.

# **Manual Flame Sensing Control System**

Match-lit, thermocouple equipped control with flame sensing recognition and manual flame height adjustment; if the thermocouple does not sense the presence of flame the gas will shut off regardless of valve position.

# Feature Highlights

- Contemporary design
- Handcrafted from innovative Glass Fiber Reinforced Concrete (GFRC)
- Stainless steel burner
- Manual Flame Sensing Control System
- Optional 110V FyreStarter Bluetooth Control (Available on Lanterns)
- Available for Natural Gas or Propane
- Removable door to house a 5 gal. Propane tank



# **FyreStarter Bluetooth Control**

This convenient new ON/OFF-High/Low electronic system allows you to use your smart phone to control your American Fyre Designs fire feature. Just download the app and you're ready to go. Or manually control at the appliance. (Available on Lanterns)

<sup>+</sup>Lanterns with FyreStarter Bluetooth Control require 120V AC power.



# Piage Fire Urn & Pedestal

Model shown: 765-CB-11-M2xC // Finish: CB, Café Blanco

- Dimensions: 26" w x 19" d x 58" h
- 12" star stainless steel burner
- Accepts a 5 gal. LP tank inside the unit (not included)

MODEL #	CONTROL VALVE	NG (Btu)	LP (Btu)
765-xx-11-M2xC	Manual Flame Sensing	60,000	60,000



### Nest Lantern Model shown: 715-CB-11-M1xC // Finish: CB, Café Blanco

• Dimensions: 16" w x 16" d x 66" h

Dimensions: Io wx Io dx oo n
 Accorts a 5 gal | P tank inside the unit (not included)

• Accepts a 5 gai. LF tank inside the unit (not included				
MODEL #	CONTROL VALVE	NG (Btu)	LP (Btu)	
715-xx-11-M1xC	Manual Flame Sensing	25,000	23,000	
715-xx-11-H1xC	FyreStarter Bluetooth <sup>+</sup>	28,000	27,000	



Eclipse Fire Urn Model shown: 520-SM-11-M2xC // Finish: SM, Smoke

- Dimensions: 23" diameter x 371/2" h
- 12" star stainless steel burner
- Available with or without access door for LP tank

MODEL #	DESCRIPTION	NG (Btu)	LP (Btu)
520-xx-11-M2xC	w/ LP tank access door	60,000	60,000
520-xx-10-M2NC	w/o LP tank access door	60,000	



# Magnolia Lantern

Model shown: 716-BA-11-M1xC // Finish: BA, Black Lava

• Dimensions: 16" w x 16" d x 66" h

<ul> <li>Accepts a 5 gal</li> </ul>	. LP tank inside the ι	ınit (not ir	ncluded)
MODEL #	CONTROL VALVE	NG (Btu)	LP (Btu)
716-xx-11-M1xC	Manual Flame Sensing	25,000	23,000
716-xx-11-H1xC	FyreStarter Bluetooth <sup>+</sup>	28,000	27,000



Wave Fire Urn Model shown: 530-DB-11-M2xC // Finish: DB. Dark Basalt

- Dimensions: 20" diameter x 37½" h
- 12" star stainless steel burner

	• Available	with or	without access	door for	LP tank
--	-------------	---------	----------------	----------	---------

MODEL #	DESCRIPTION	NG (Btu)	LP (Btu)
530-xx-11-M2xC	w/ LP tank access door	60,000	60,000
530-xx-10-M2xC	w/o LP tank access door	60,000	

See pages 26 - 29 for available media, pages 30, 31, & 34 for accessories and page 35 for finish options.

# Louvre Fire Pitsman

9

Pictured above: Louvre Round Fire Pit (686-CB-11-M6xC) in Café Blanco Finish with Lava Granules (LF-10 x 4) and Volcanic Stones (VS-25).

# Louvre Fire Pits

The Louvre Series of Fire Pits brings a sleek, contemporary look to the classic outdoor fire pit. With options such as glass, creekstones, lava coals, or campfire logs, these fire pits can enhance any backyard.

Made from glass fiber reinforced concrete (GFRC), these fire pits come in a variety of different colors. Fuel options include Natural Gas or Propane.

# Feature Highlights

- Handcrafted from innovative Glass Fiber Reinforced Concrete (GFRC)
- Simple design for contemporary décor
- Stainless steel burner
- Manual Flame Sensing Control System
- Optional 110V FyreStarter Bluetooth Control (Available on all Fire Pits)
- Available for Natural Gas or Propane (Propane models, see page 34 for tank housing options)



# FyreStarter Bluetooth Control

This convenient new ON/OFF-High/Low electronic system allows you to use your smart phone to control your American Fyre Designs fire feature. Just download the app and you're ready to go. Or manually control at the appliance.



MODEL #

## Louvre Rectangle Fire Pit Model shown: 689-BA-11-M7xC // Finish: BA, Black Lava

- Dimensions: 56" w x 30" d x 151/4" h
- 36" linear stainless steel burner

MODEL #	CONTROL VALVE	NG (Btu)	LP (Btu)
689-xx-11-M7xC	Manual Flame Sensing	65,000	65,000
689-xx-11-H7xC	FyreStarter Bluetooth <sup>+</sup>	75,000	75,000



LP (Btu)

65,000

100,000

NG (Btu)

65,000

100,000

# Louvre Round Fire Pit

Model shown: 686-CB-11-M6xC // Finish: CB, Café Blanco

• Dimensions: 4	18" diameter x 15¼'	'h	
• 16" star stainle	ess steel burner		
MODEL #	CONTROL VALVE	NG (Btu)	LP (Btu)
686-xx-11-M6xC	Manual Flame Sensing	65,000	65,000
686-xx-11-H6xC	FyreStarter Bluetooth <sup>+</sup>	100,000	100,000

<sup>†</sup>Fire Pits with FyreStarter Bluetooth Control require 120V AC power.

See pages 26 - 29 for available media, pages 30, 31, & 34 for accessories and page 35 for finish options.

Louvre Long Rectangle Fire Pit Model shown: 688-CB-11-M8xC // Finish: CB, Café Blanco

**CONTROL VALVE** 

Dimensions: 72" w x 30" d x 15¼" h
48" linear stainless steel burner

# Fire Pits

Pictured above: Contractor's Model Fire Pit (685-CB-11-M6xC) in Café Blanco Finish w/stone veneer.

# **Fire Pits**

Our artistically-designed fire pits add style and design to the classic outdoor fire pit. The Chiseled Fire Pit has a rough hewn concrete exterior and smooth rim around the top. The El Dorado Fire Pit has a smooth concrete exterior and smooth rim around the top. The Contractor's Model comes as a blank slate for you to customize and design your way by adding your own stone, tile, or other veneer. Made from glass fiber reinforced concrete (GFRC), these fire pits come in a variety of different colors. Fuel options include Natural Gas or Propane.

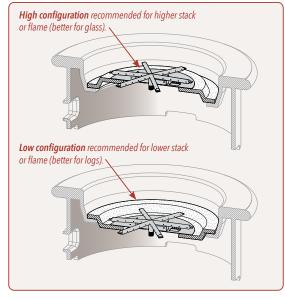
# Feature Highlights

- Handcrafted from innovative Glass Fiber Reinforced Concrete (GFRC)
- 16" stainless steel burner
- Manual Flame Sensing Control System
- New "reversible floor" design to suit your décor needs
- Optional 110V FyreStarter Bluetooth Control (Available on all Fire Pits)
- Available for Natural Gas or Propane (Propane models, see page 34 for tank housing options)



**FyreStarter Bluetooth Control** 

# "Reversible Floor"





Chiseled Fire Pit Model shown: 680-CB-11-M6xC // Finish: CB, Café Blanco

- Dimensions: 39" diameter x 141/2" h
- 16" star stainless steel burner

• Reversible floor to accommodate multiple of media

MODEL #	CONTROL VALVE	NG (Btu)	LP (Btu)
680-xx-11-M6xC	Manual Flame Sensing	65,000	65,000
680-xx-11-H6xC	FyreStarter Bluetooth <sup>†</sup>	100,000	100,000

# **Contractor's Model Fire Pit**

Model shown: 685-CB-11-M6xC // Finish: CB, Café Blanco

- Dimensions: 39" diameter x 141/2" h
- 16" star stainless steel burner
- Add your own stone veneer for a custom look
- Reversible floor to accommodate multiple of media

MODEL #	CONTROL VALVE	NG (Btu)	LP (Btu)
685-xx-11-M6xC	Manual Flame Sensing	65,000	65,000
685-xx-11-H6xC	FyreStarter Bluetooth <sup>+</sup>	100,000	100,000



El Dorado Fire Pit Model shown: 681-CB-11-M6xC // Finish: CB, Café Blanco

- Dimensions: 39" diameter x 141/2" h
- 16" star stainless steel burner

• Reversible floor to accommodate multiple of media

MODEL #	CONTROL VALVE	NG (Btu)	LP (Btu)
681-xx-11-M6xC	Manual Flame Sensing	65,000	65,000
681-xx-11-H6xC	FyreStarter Bluetooth <sup>+</sup>	100,000	100,000

<sup>†</sup>Fire Pits with FyreStarter Bluetooth Control require 120V AC power.

See pages 26 - 29 for available media, pages 30, 31, & 34 for accessories and page 35 for finish options.

# Glass Media

# Fyre Glass



# **Reflective Fyre Glass**



Azuria Reflective #GL-xx-FR



Black Reflective #GL-xx-BR



Bronze

Reflective

#GL-xx-ZR

Caribbean Blue Reflective



ibbean Blue Copper Reflective Reflective #GL-xx-NR #GL-xx-QR



Emerald Reflective #GL-xx-ER



Reflective

#GL-xx-HR



Champagne Reflective #GL-xx-CR

# Fyre Gems



**Black Granite** 

#GLG-xx-B



**Black Pearl** 

#GLG-xx-J



**Blue Topaz** 

#GLG-xx-T

<u>I</u>

#GLG-xx-D

Champagne Deep Amber



#GLG-xx-A



#GLG-xx-E

a a fair a fair

Glacier

#GLG-xx-C





Sapphire #GLG-xx-S

Ruby #GLG-xx-RY

# Diamond Nuggets



# Gas Logs Stones, & Lava Media



Charred Oak (Vented)\* Model: CHD-xx



 G45 S.S. Vented Gas Log Burner\*

 Model #
 Description

 G45-xx-SS
 Match-Lit (NG only)

 G45-xx-N(P)A-SS
 w/ Assembled Valve

Shown: CHFR-24

Charred Frontier Oak (Vent-Free)\* Model: CHFR-xx



Back Country Oak Model: BCO-27



Desert Sage Model: DS-27



 G21 Contemporary Vent-Free Burner\*

 Model #
 Description

 G21-GL-xx-12(P)
 w/ ON/OFF Remote

 G21-GL-xxG-12(P)
 w/ ON/OFF Remote & Gold Trim

 Accommodates Fyre Glass & Fyre Gems only.



G10 S.S. Vent-Free Gas Log Burner\*

Model #	Description	
G10-xx(P)-SS	Manual	
G10-xx-12(P)-SS	w/ ON/OFF Remote	
G10-xx-15(P)-SS	w/ Variable Remote	
G10-xx-01V(P)-SS	w/ Electronic Remote	



Model #	Description
G45-GL-xx-SS	Match-Lit (NG only)
G45-GL-xx-N(P)A-SS	w/ Assembled Valve







**6**" Spheres Epic Black (FS6-4-EB) Graystone (FS6-4-GS)

5" Spheres 4" Spheres Epic Black (FS5-4-EB) Epic Black (FS4-4-EB) Graystone (FS5-4-GS) Gravstone (FS4-4-GS)

3" Spheres 2" Spheres Epic Black (FS3-4-EB) Epic Black (FS2-4-EB) Graystone (FS3-4-GS) Graystone (FS2-4-GS)



20-pc. Designer River Rock **Fyre Stones** Model: STN-20



10-pc. River Rock Fyre Stones Model: STN-10



Creekstones, Greige 20 lbs. (Approx. 140 pcs.) Model: CSTN-20-G



Creekstones, Cloud 20 lbs. (Approx. 140 pcs.) Model: CSTN-20-C



Creekstones, Mixed 20 lbs. (Approx. 140 pcs.) Model: CSTN-20-CG



Creekstones, Black 20 lbs. (Approx. 140 pcs.) Model: CSTN-20-B



Prairie Oak Model: PRO-27



Beachwood Logs w/ Stones Model: OCBW-34



Campfyre Logs w/ Wood Chips Model: OCL-34



36-pc. Wood Chunks Model: WCD-36



**Volcanic Stones** Model: VS-25



Lava Coals Model: LFC-10



Lava Granules Model: LF-10



**Charred Branches** Model: BDC-4



**Desert Sage Branches** Model: BDS-2

# Fabric Covers

# Protective Covers

# **Fabric Covers**

Manufactured with a heavy duty, multilayer PVC exterior, these covers are custom fit for selected Firetables, Fire Bowls, Fire Urns and the Nest Lantern. The black PVC material has been tested and proven for color-fastness.

Additional Fabric Courses (not nistured)

Additional Fabric Covers (not pictured)		
Model:	Compatible with:	
8139A	Contempo Rectangle Firetables	
8144A	Milan Linear Firetable	
8146A	Contempo Square Firetable	
8148A	Bordeaux Rectangle Fire Bowl	
8149A	Louvre Long Rectangle Fire Pit & Iron Saddle Firetable	
8150A	Louvre Rectangle Fire Pit	
8151A	Calais Oval Firetable	
5110-13-20	5 gallon Propane Tank	

## 48" Round Firetable Cover Model: 8135A

### Compatible with:

- Amphora Firetable
- Inverted Firetable
- Cosmopolitan Round Firetable
- 48" Fire Bowl



54"/60" Round Firetable Cover Model: 8131A

### Compatible with:

- Fiesta Firetables
- Versailles Firetable



36" Square Firetable Cover Model: 8132A

### Compatible with:

- Cosmopolitan Square Firetable
- Voro Firetable
- Bordeaux Square Fire Bowls



Lantern Cover Model: 8134A

### Compatible with:

- Nest Lantern
- Magnolia Lantern

# **GFRC Covers**

Manufactured out of the same Glass Fiber Reinforced Concrete (GFRC), these protective covers are designed to fit over the firetable opening protecting the burner assembly against wind and rain. They also provide additional table surface when the burner is not in use.

Additional GFRC Covers (not pictured)Model:Compatible with:8105-xxContempo Round Firetable8108-xxPiage Fire Urn8123-xxCosmo Square Dining Firetable8125-xxContempo Square Firetable



Rectangular Firetable Covers Model shown: 8138A

### Compatible with:

• Cosmopolitan Rectangle Firetable



Fire Urn Cover Model: 8141A

Compatible with:

- Piage Fire UrnEclipse Fire Urn
- Wave Fire Urn
- Wave Fire Urn

# Fabric Covers



60" Square Firetable Cover Model: 8137A

### Compatible with:

Cosmopolitan Square Dining Firetables



40" Fire Bowl/Fire Pit Cover Model: **8140A** 

## Compatible with:

- 36" Fire Bowl
  40" Marseille Fire Bowl
  El Dorado Fire Pit
  Contractor's Mdl. Fire Pit
- Chiseled Fire Pit



## 48" Round Firetable/Bowl Cover Model: 8143A

## Compatible with:

- Contempo Round Firetable
- Lotus Firetable
- 48" Marseille Fire Bowl
- Louvre Round Fire Pit



### 32" Fire Bowl Cover Model: **8142A**

### Compatible with:

- 32" Fire Bowl
- 32" Marseille Fire Bowl

# **GFRC** Covers



### Reclaimed Wood GFRC Covers Model shown: 8120-FO

Model:	Compatible with:	
8100-FO (-SP)	<ul> <li>Cosmo Round Firetable</li> </ul>	
• •	<ul> <li>Contempo Round Firetable</li> </ul>	
8110-FO (-SP)	<ul> <li>Cosmo Rectangle Firetable</li> </ul>	
• •	<ul> <li>Contempo Rect. Firetable</li> </ul>	
8120-FO (-SP)	<ul> <li>Cosmo Square Firetable</li> </ul>	
• •	Contempo Square Firetable	
8123-FO (-SP)	Cosmo Sq. Dining Firetable	

Reclaimed Wood Finishes:

# French Barrel Oak (**FO**) and Silver Pine (**SP**)



### Square GFRC Covers Model shown: **8120-SM**

# Compatible with:

- Cosmo Square Firetable
- Voro Firetable
- Contempo Square Firetable

# Round GFRC Cover

# Model shown: 8100-CB

## Compatible with:

- Fiesta Firetables
- Inverted Firetable
- Amphora Firetable
- Cosmopolitan Round Firetable

### Rectangular GFRC Cover Model shown: 8110-CB

### Compatible with:

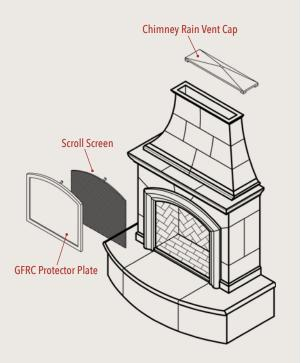
- Cosmopolitan Rectangle Firetable
- Contempo Rectangle Firetable

Photographs of the protective covers shown are not to scale or in proportion.



# Fireplace Accessories

Complement your fireplace with optional accessories custom made for each fireplace model. From Chimney Rain Vent Caps to Mesh Screens featuring Wrought Iron Scroll accents as well as GFRC Protector Plates, each accessory is expertly crafted with the same attention to detail and care as our fireplaces.





# Model shown: 8210-CB

### Compatible with:

- CordovaReduced Cordova
- Grand Cordova



GFRC Protector Plate Model shown: 8205-CB

### Compatible with:

- Petite Cordova
- Grand Petite Cordova



### Arched Black Scroll Screen Model shown: 8250-BL

- Compatible with:
- Phoenix
- Grand Phoenix
- Mariposa
- Grand Mariposa



Chimney Rain Vent Cap Model shown: 8023RV-CB

Multiple models available to fit most American Fyre Designs<sup>™</sup> fireplaces.



### GFRC Protector Plate Model shown: 8200-CB

- Compatible with:
- Phoenix
- Grand Phoenix
- Mariposa
- Grand Mariposa



### Black Scroll Screen Model shown: 8255-BL

### Model: 8255-BL Compatible with:

- Companya
   Cordova
- Reduced Cordova
- Grand Cordova
- Grand Cordov

# Model: 8253-BL

### Compatible with: • Petite Cordova

Grand Petite Cordova



**Brooklyn Mesh Screen** 

Model shown: 8256-BL

Compatible with:

Brooklyn

Model shown: **8050RV-SM** 

Compatible with:

Brooklyn

# Glass Wind Guards, Tank/End Tables, & Extension Hose



### Square Glass Wind Guard Model: 8202-WG

### Compatible with:

- Cosmopolitan Square Firetable
- Voro Firetable
- Voro Cube
- Contempo Square Firetable



Square Glass Wind Guard Model: 8210-WG

Compatible with: • Cosmo Square Dining Firetable



### Round Glass Wind Guard Model: 8208-WG

### Compatible with:

- Amphora Firetable
- Inverted Firetable
- Fiesta Firetable
- Contempo Round Firetable
- Cosmopolitan Round Firetable
- Lotus Firetable



Rectangular Glass Wind Guards Model shown: 8204-WG

### Model: **8204-WG** Compatible with:

- Contempo Rectangle Firetable
- Cosmopolitan Rectangle Firetable

Model: **8211-WG Compatible with** Iron Saddle Firetable

Model: 8212-WG Compatible with Milan Firetables



### Recl. Wood Contempo Tank/End Table Model shown: 8510-BA-FO

- Dimensions: 20¾" dia. x 19¼" h
- Top shown: FO, French Barrel Oak

Note: Top also available in Silver Pine (SP) finish (model #: 8510-BA-SP); base in Black Lava (BA) finish only.



Contempo Tank/End Table Model shown: 8510-CB

Dimensions: 20¾" dia. x 19¼" h
Finish shown: CB. Café Blanco



10 ft. Propane Extension Hose Model: 5110-26

• Compatible with all L.P. units



Finish Colors	Antique Finishes	Table Top Options		I	I
			PRODUCT DESCRIPTION	FINISH COLORS	ANTIQUE FINISHES
			FIREPLACES		
10/1- the A and and (10/0)		French Barrel Oak	Cordova	•	
White Aspen (WA)	Travertine (TR)	(FO)	Reduced Cordova	•	
			Petite Cordova	•	
	Station to a state of the state	1 3 MAMARIAN	Grand Cordova	•	
	and the second	11 11 11 11 11 11 11 11 11 11 11 11 11	Grand Petite Cordova	•	
			Phoenix	•	
		くれんだ とちぞう なったい リオーター えっかっこうり	Grand Phoenix	•	
			Mariposa	•	
	and the second sec		Grand Mariposa	•	
President Contraction	a prime and they with the		Manhattan	•	
and the second	the state of the s	and the second sec	Brooklyn	Concrete	
	and the second and the second second	Contraction of the second second	Brooklyn Smooth	Grey	
		Silver Pine	Contractor's Model	White	
Café Blanco (CB)	Light Basalt (LB)		Contractor's Model w/ Moulding	Concrete	
	all the second second second	(SP)	FIRETABLES		
			Amphora		•
and the second sec	and the state State of the		Calais Oval	٠	•
	The second se		Contempo*	٠	٠
	( the stand and a set of the set	CSIISS MILL	Contempo LP Select *	•	•
			Cosmopolitan*		•
			Fiesta		•
···· 1.			Inverted		•
3 4 2.3			Iron Saddle	•	•
· · ·			Lotus	•	•
1			Milan Linear	•	•
Smoke (SM)	Dark Basalt (DB)		Versailles		•
k			Voro	•	•
and the second sec			FIRE BOWLS		
the second second			Fire Bowls	•	•
			Marseille	•	•
A CONTRACTOR OF	En al and a second s		Bordeaux	•	•
			Reclaimed Wood Bordeaux		
the state of the state of the state			FIRE PITS		
			Chiseled	•	•
			El Dorado	•	•
The second se			Contractor's Model	•	•
			Louvre	•	•
Black Lava (BA)			FIRE URNS & LANTERN		
C.			Piage Fire Urn & Pedestal	•	•
			Eclipse	•	•
			Wave	•	•
The state of the second			Nest Lantern	•	•
			Magnolia Lantern	•	•

\*Bases on Reclaimed Wood Firetables are available in Black Lava (BA) finish only.

Note: American Fyre Designs<sup>™</sup> products are individually handcrafted and finishes shown are subject to slight texture and color variation.

TABLE TOP/MANTEL OPTIONS

SILVER PINE

• (Mantel)

(Mantel)

FRENCH BARREL OAK

• (Mantel)

(Mantel)

•

# AMERICAN FYRE DESIGNS<sup>™</sup> LIMITED WARRANTY HIGHLIGHTS

THREE (3) YEAR WARRANTY

AMERICAN FYRE DESIGNS™ EXTERIOR (GFRC) FIRE FEATURES AND ACCESSORIES ARE WARRANTED FOR THREE (3) YEARS

ONE (1) YEAR WARRANTY

ALL AMERICAN FYRE DESIGNS<sup>™</sup> VALVES, BURNERS, ELECTRICAL COMPONENTS, AND CONTROLS (EXCLUDING BATTERIES) ARE WARRANTED FOR **ONE (1) YEAR** 

THIS WARRANTY APPLIES TO THE ORIGINAL PURCHASER WITH INVOICE OR PROOF OF PURCHASE AND TO SINGLE FAMILY RESIDENTIAL USE ONLY. FOR ADDITIONAL INFORMATION REGARDING THIS WARRANTY, OR TO PLACE A WARRANTY CLAIM CONTACT YOUR AUTHORIZED AMERICAN FYRE DESIGNS<sup>™</sup> DEALER

Diagrams, illustrations and photographs are not to scale – consult installation instructions. Product designs, materials, dimensions, specifications, colors and prices are subject to change or discontinuance without notice.



14724 Proctor Ave • City of Industry, CA 91746 Phone (626) 369-5085 • Fax (626) 369-5979 www.americanfyredesigns.com